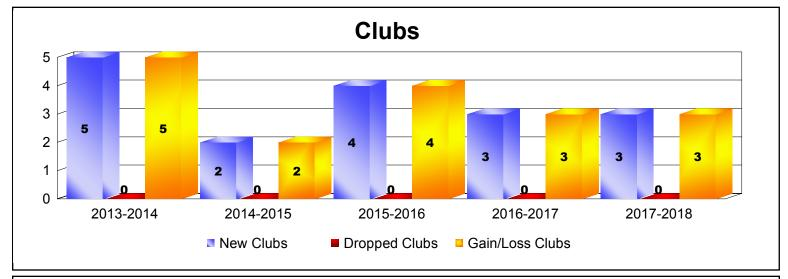
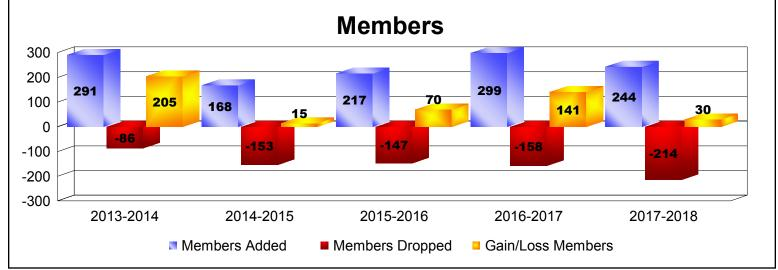
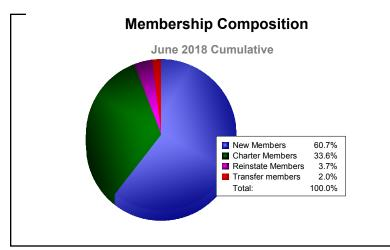
District 403 A4

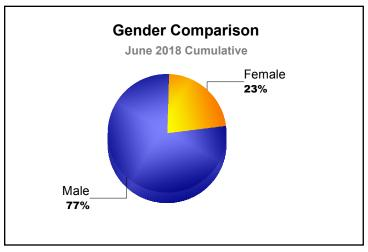
As of June 2018 Cumulative

Year	New Clubs	Dropped Clubs	Gain/ Loss Clubs	New Members	Charter Members	Reinstate Members	Transfer Members	Total Member Added	Total Members Dropped	Gain/ Loss Members
2013-2014	5	0	5	153	133	1	4	291	-86	205
2014-2015	2	0	2	107	59	2	0	168	-153	15
2015-2016	4	0	4	97	107	13	0	217	-147	70
2016-2017	3	0	3	190	88	16	5	299	-158	141
2017-2018	3	0	3	148	82	9	5	244	-214	30
Average	3	0	3	139	94	8	3	244	-152	92









MBR0065 Page 1 of 1 8/27/2018 9:26:16AM